SKYJACK SJ86 T TELESCOPIC BOOM



EQUIPMENTINC.

www.atsequipment.com

92' WORK HEIGHT, DIESEL

PRECISE POSITIONING



Skyjack telescopic booms are ideal when extended horizontal and vertical outreach are key for the job site. These offer precise positioning paired with high capacity platforms and industry-leading reach.

SKYCODED™

A proven and reliable control system, incorporating Skyjack's color coded and numbered wiring system, make our machines the easiest to trouble shoot and repair which means easier maintenance and lowered costs

STANDARD FEATURES

- EASYDRIVE[™] Direction sensing drive and steer controls
- SKYCODED[™] Colour coded and numbered wiring system
- Axle based 4WD
- Operator controlled locking rear differential and limited slip front differential
- Oscillating axle
- 45% Gradeability
- Drivable at full height
- Stage V Deutz TCD2.2L diesel engine
- Wet disc SAHR brakes (front and rear axle)
- Relay based control system
- Proportional controls
- Secondary guarding electrical (SGE)



- Overload sensing system
- Tilt alarm with drive cut-out
- Dual capacity rating
- 0.91 x 1.83 m Platform
- Modular platform railing system
- Lanyard attachment points
- Tri-entry sliding mid-rail
- Wiring for AC outlet on platform
- Swing out engine tray
- Swing up cowlings
- Operator horn
- Hourmeter
- 360° Continuous turret rotation
- Tie down/lifting lugs
- 18 x 625 Grip lug foam filled tires

ATS EQUIPMENT INC.	Construction Equip	ment & Supplies	Rentals · Sales · Service
BOSTON, MA	AUBURN, MA	REHOBOTH,MA	CANDIA, NH
(617) 825-3600	(508) 832-8500	(508) 379-6200	(603) 483-2100



92' WORK HEIGHT, TELESCOPIC BOOM, DIESEL

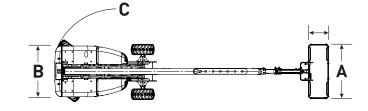


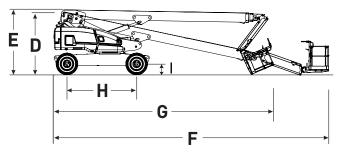
AVAILABLE FOR

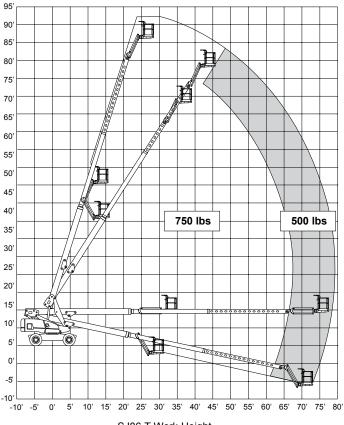
www.atsequipment.com

Dimensions	SJ86T
Work Height	92'
Platform Height	86'
Horizontal Reach	76' 10"
A Platform Size	36" x 96"
B Stowed Width	8' 2"
C Tailswing	4' 8"
D Stowed Height	9' 10"
E Transportation Height	10' 3"
F Stowed Length	42' 6"
G Transportation Length	34' 9"
H Wheelbase	11"
Ground Clearance	16'

Specifications	SJ86T
Rotation	360°
Platform Rotation	170°
Jib Length	5' 6"
Jib Range +/-	+65° / -60°
Weight	38,000 lbs
Gradeability	45%
Turning Radius (Inside)	11' 6"
Turning Radius (Outside)	21'
Axle Oscillation	4'
Drive Speed (High speed)	3 mph
Capacity	500 lbs
Maximum # of Persons	2/3
Tire Type	Foam Filled
Tire Size	18-625
Diesel Engine	74 HP
Fuel Tank Capacity	45 gallon
Hydraulic Reservoir	60 gallon







SJ86 T Work Height

ATS EQUIPMENT INC.

Construction Equipment & Supplies

Rentals · Sales · Service

BOSTON, MA (617) 825-3600 AUBURN, MA (508) 832-8500 REHOBOTH,MA (508) 379-6200 CANDIA, NH (603) 483-2100